MABAES0060



E-Series RF 1:1 Flux Coupled Transformer 0.3 – 200 MHz

M/A-COM Products Advanced - Rev. V3

Features

- Surface Mount
- 1:1 Impedance Ratio
- CT on Secondary
- RoHS* Compliant version of the ETC1-1T
- Tape and reel packaging available

Description

M/A-COM's MABAES0060 is a RoHS compliant device that is equivalent to the ETC1-1T transformer. This device is a 1:1 RF flux coupled transformer in a low cost, surface mount package. Ideally suited for high volume cellular and wireless applications. Typical applications include single to balanced mode conversion and impedance matching. The MABAES0060 transformer is offered in an SM-22 surface mount package and is designed to be utilized in both standard reflow and high temperature soldering reflow profiles.

Ordering Information

Part Number	Package
MABAES0060	Tape and Reel (2000 piece reels)

Electrical Specifications: $T_A = 25^{\circ}C$, $Z_0 = 50\Omega^{1}$

Parameter	Test Conditions	Frequency	Units	Min	Тур	Max
RF Frequency	_	0.3 - 200	MHz	_	_	_
Insertion Loss	_	0.3 - 200	dB	_	_	1.5
Amplitude Imbalance	_	0.3 - 50 0.3 - 200	dB dB	_	_	0.1 0.5
Phase Imbalance	_	0.3 - 50 0.3 - 200	Degrees Degrees	_	_	1.0 5.0
Input Return Loss	_	0.3 - 200 5 - 120	dB dB	_	_	10.0 15.0

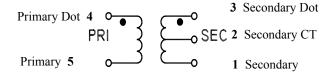
Pin Configuration

Pin No.	Function
1	Secondary
2	Secondary CT
3	Secondary Dot
4	Primary Dot
5	Primary

Image



Schematic



- North America Tel: 800.366.2266 / Fax: 978.366.2266
- Europe Tel: 44.1908.574.200 / Fax: 44.1908.574.300
- Asia/Pacific Tel: 81.44.844.8296 / Fax: 81.44.844.8298

¹

MABAES0060



E-Series RF 1:1 Flux Coupled Transformer 0.3 – 200 MHz

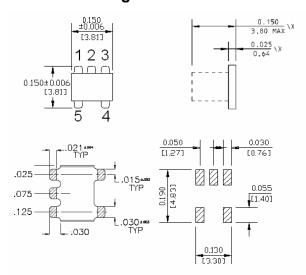
M/A-COM Products Advanced - Rev. V3

Absolute Maximum Ratings 1,2

Parameter	Absolute Maximum
RF Power	250 mW
DC Current	240 mA ²
Operating Temperature	-40°C to +85°C
Storage Temperature	-55°C to +125°C

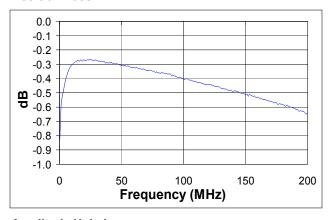
- 1. Operation of this device above any one of these parameters may cause permanent damage.
- The maximum DC current applies to the secondary center tap in applications where the secondary is balanced.

Outline Drawing — SM-22

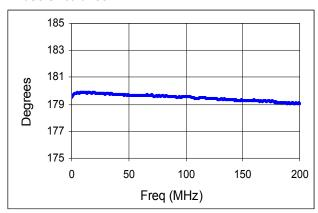


Typical Performance Curves Over Bandwidth (300kHz - 200MHz)

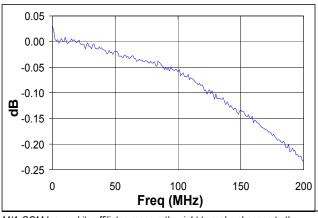
Insertion Loss



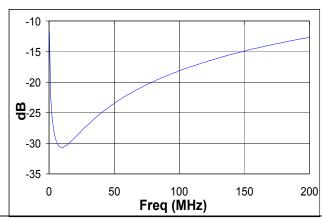
Phase Unbalance



Amplitude Unbalance



Input Return Loss



- M/A-COM Inc. and its affiliates reserve the right to make changes to the product(s) or information contained herein without notice. M/A-COM makes no warranty, representation or guarantee regarding the suitability of its products for any particular purpose, nor does M/A-COM assume any liability whatsoever arising out of the use or application of any product(s) or information.
- North America Tel: 800.366.2266 / Fax: 978.366.2266
- Europe Tel: 44.1908.574.200 / Fax: 44.1908.574.300
- Asia/Pacific Tel: 81.44.844.8296 / Fax: 81.44.844.8298

Visit www.macom.com for additional data sheets and product information.

2